## TAI-SAW TECHNOLOGY CO., LTD. No. 3, Industrial 2nd Rd., Ping-Chen Industrial District, Taoyuan, 324, Taiwan, R.O.C.

TEL: 886-3-4690038

FAX: 886-3-4697532

E-mail: tstsales@mail.taisaw.com Web: www.taisaw.com

### Approval Sheet For Product Specification

Company: Division: Approved by:	
Company:  Division:  Approved by:	
Division:	•
Approved by:	
Date:	
	٠
hecked by: CC Hsu Carif	

- 1. Customer signed back is required before TST can proceed with sample build and receive orders.
- 2. Orders received without customer signed back will be regarded as agreement on the specifications.
- Any specifications changes must be approved upon by both parties and a new revision of specifications shall be released to reflect the changes.



## TAI-SAW TECHNOLOGY CO., LTD. VCTCXO SMD 3.2x2.5 26.000MHz

MODEL NO.: TX0315A REV. NO.: 1

#### Revise:

Rev.	Rev. Page	Rev. Account	Date	Ref. No.	Revised by
Rev. 1	Rev. Page N/A	Rev. Account Initial release	Date 1/18/10'	Ref. No.	Revised by C.C. Hsu



# TAI-SAW TECHNOLOGY CO., LTD. No. 3, Industrial 2nd Rd., Ping-Chen Industrial District, Taoyuan, 324, Taiwan, R.O.C.

TEL: 886-3-4690038 FAX: 886-3-4697532 E-mail: tstsales@mail.taisaw.com Web: www.taisaw.com

#### VCTCXO SMD 3.2x2.5 26.000MHz

MODEL NO.: TX0315A REV. NO.: 1

#### Features:

Ultra Miniature SMD Package

Good Frequency Stability

Good Phase Noise Response

RoHS Compliant Lead free Lead-free soldering

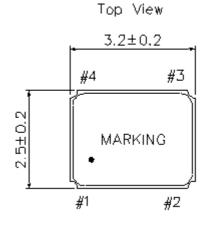
## **Description and Applications:**

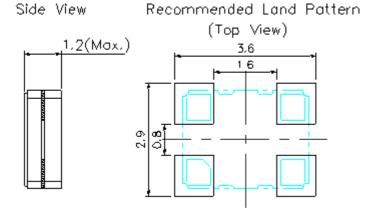
Surface mount 3.2mmx2.5mm VCTCXO for for use in wireless communications devices

**Electrical Specifications:** 

TX0315A	Specifications			
Nominal Frequency, Fo	26.00000 MHz			
Storage Temperature Range	-40°C to +85°C			
Operating Temperature Range	-30°C to +75°C			
Power Supply Voltage, Vcc	2.8 V			
Output Voltage with Load 10pF//10KΩ, Vout	0.8 Vp-p min			
Power Supply Current, Icc	1.5 mA max			
Control Voltage, Vcon	1.5 +/- 1.0 V			
Frequency Tolerance (Vcon=1.5V)	+/- 1.5 ppm max @ 25°C +/- 3°C			
Vcon Frequency Control Range (1.5+/-1.0 V)	+/-9 ppm/V ~ +/-15 ppm/V			
Frequency Stability a. Vs. Temperature (-30~75°C) b. Vs. Load varied 10pF//10KΩ+/-10% c. Vs. Supply Voltage varied 2.8V+/-5%	+/- 2.5 ppm +/- 0.2 ppm +/- 0.2 ppm			
Start Up Time (90% of final RF level in Vp-p)	3.0 msec max.			
Harmonics	-5.0 dBc max			
SSB Phase Noise (@100Hz Carrier Offset) (@ 1kHz Carrier Offset) (@ 10kHz Carrier Offset) (@ 100kHz Carrier Offset)	-105 dBc/Hz max -130 dBc/Hz max -145 dBc/Hz max -150 dBc/Hz max			
Marking	Laser marking			

## Mechanical Dimensions (mm):





3,08 TYP, 1,80 TYP, 41 #2 44 #3 0.60

Bottom View

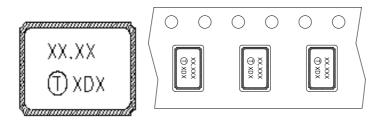
Unit : mm

Pin Out for VCTCXO							
Pin#	Pin Connections						
1	Vc						
2	Ground						
3	Output						
4	Vec						

## Marking:

Line 1: Customer Frequency (26.00)

Line 2: TST Logo + Crystal Product Code + Date Code



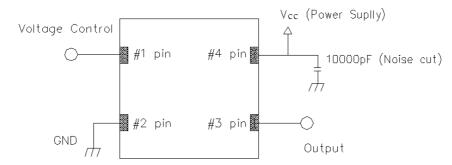
#### **Product Code Table**

	2009	2010	2011	2012
Year	2013	2014	2015	2016
	2017	2018	2019	2020
product code	X	X	<u>X</u>	<u>X</u>

#### **Date Code Table**

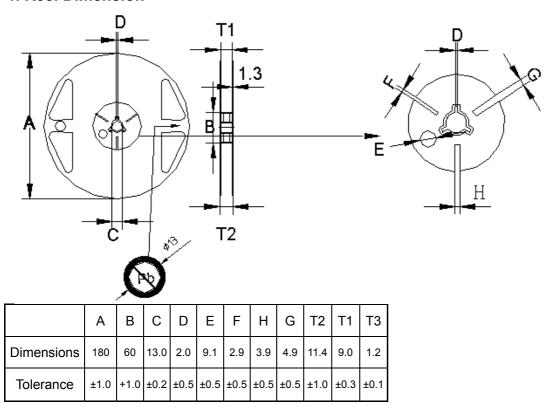
WK01	WK02	WK03	WK04	WK05	WK06	WK07	WK08	WK09	WK10	WK11	WK12	WK13
Α	В	С	D	E	F	G	Н	I	J	K	L	М
WK14	WK15	WK16	WK17	WK18	WK19	WK20	WK21	WK22	WK23	WK24	WK25	WK26
N	0	Р	Q	R	S	Т	U	V	W	Х	Υ	Z
WK27	WK28	WK29	WK30	WK31	WK32	WK33	WK34	WK35	WK36	WK37	WK38	WK39
а	b	С	d	е	f	g	h	i	j	k	I	m
WK40	WK41	WK42	WK43	WK44	WK45	WK46	WK47	WK48	WK49	WK50	WK51	WK52
n	0	р	q	r	s	t	u	٧	w	х	V	z

#### **Recommended Circuit**

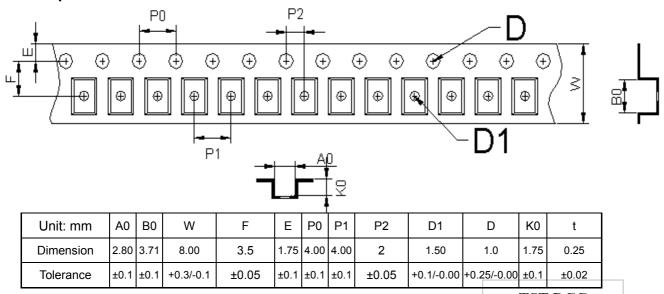


## Packing (mm):

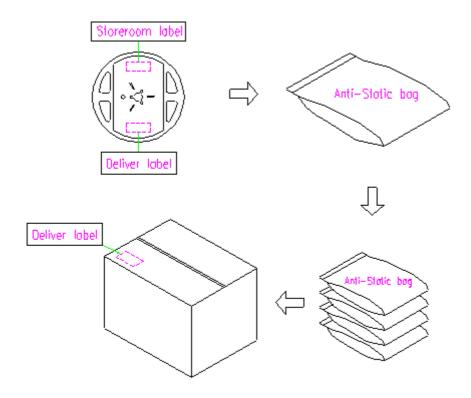
#### 1. Reel Dimension



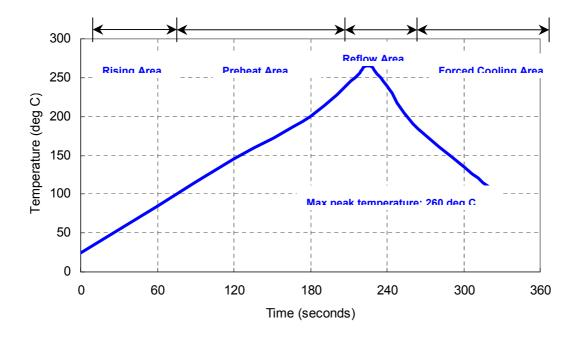
#### 2. Tape Dimension



## Packing Quantity/Packing:



### Reflow Profile:



#### Notes of the Usage:

- 1. Touch the solder iron at 260+/-5 deg C onto the leads for 10+/-2 sec max or touch the solder at 350+/-5 deg C onto the leads for 3+/-0.5 sec.
- 2. In the customer's reflow process, if it will remain some mechanical stress at the soldering terminals, also make some cracks on the soldering termination. Some cracks will cause open or short circuit and cause of thermal increasing or smoking. Don't make any excess mechanical stress to soldering points.
- 3. In case of giving a heavy shock to the products, it may make an open or short circuit and cause of thermal increasing and smoking. To avoid heavy shock impact applying to products is strictly required.

### **Notes of the Storage:**

- 1. To keep products under the condition at the room temperature (-5~35 deg C) with normal humidity (45~75%). Absorption of moisture and dewdrop may make inferiority of characteristics and a short circuit.
- Oxidization of terminals shall make the solderability more inferior. Dusts and corrosive gas will make a cause of the open or short circuit. Keep it in the clean place where is not in dusty and no corrosive gas.
- 3. Use the unti-static material to the storage package.
- 4. Don't put any excess weight to the VCTCXO in the storage process.
- 5. Don't move the product from the cold place to the hot place in the short time, otherwise it may make some dew-drop, then a short circuit may happen in case.
- 6. Storage periods should be maximum 6 months under condition of above item 1 after delivery from TST factory.
- 7. Once open the bag, there is possibility of electrical characteristics deterioration due to absorption of moisture. So, please use parts within 7 days after opening the bag.
- 8. If you have to keep parts without using after opening the bag, please put the drying agent in the bag, fold the bag and keep it in the place where temperature and humidity are controlled (nitrogen atmosphere box etc.)